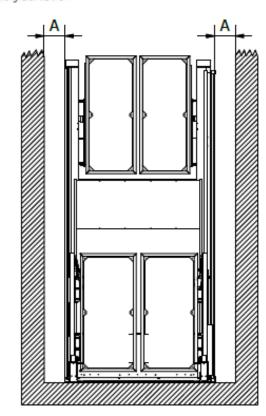


Stay in the home you love



HORIZONTAL FORCES

400

600

800

1000

1200

1400

1600

1800

2000

2200

2400

2600

2800

area of 1340 x 250mm

Fixing height mm Total Anchor Force Fa, kN

Fb= Vertical force of 10kN spread over

25.8

17.2

12.9

10.3

8.6

7.4

6.5

5.7

5.2

4.7

4.3

4

3.7

CLEARANCES

Horizontal distance between the platform and the wall145mm if smooth, 355mm if irregular

Anchors

Horizontal &Vertical 3 pcs minimum, see installation information for further details of substrate requirements and type (Only use the fixation angles on the upper level)

Plattform floor finish

Standard - Aluminium chequer plate

Electrical supply (Main switch) 1ph L, N, PE, 3 x 2,5mm^2 16A

Technical Data

Rated capacity: 400kg / 2 person

Speed: 0,08m / s

Drive: 3,0kW Electrical motor / Belt drive Electrical Connection: Single phase, 3 x

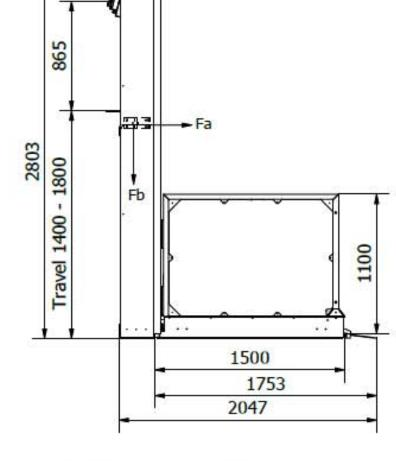
2,5mm^2

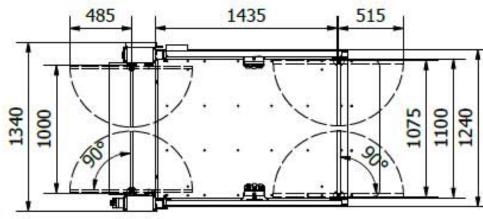
Control voltage: 24 Volts
Soft start / Stop by frequency invertor

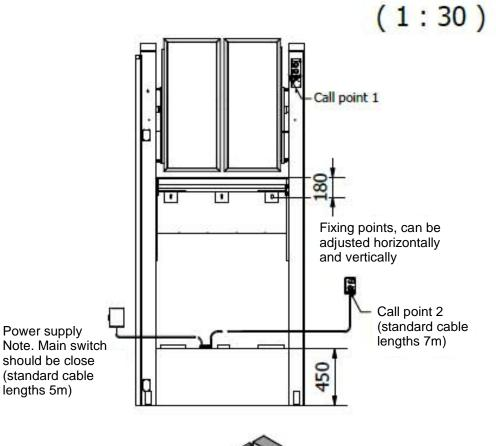
Drive system: Screw / Nut

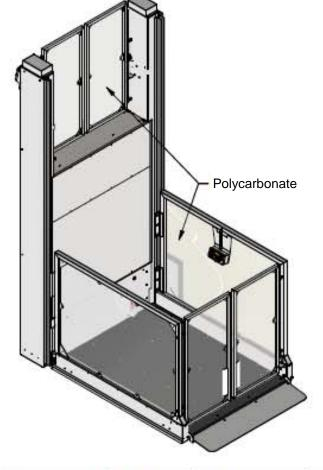
Additional:

- Dual Car COP standard buttons
- Key Lockable
- Wiring for emergency phone









AUSSIE LÎFTS

ISO 2768 - V DATE 05/02/2024 LH=1800 **DISCOVERY STD MANUAL DOORS**

GENERIC DRAWINGS

1/1 1/1

Α3

В